

SPECIFICATION

4x4m

2750mm

2250mm

10.3kg

3.5kg

70x38x

250mm

Thermoplastic Polyurethane (TPU) with sleeve Black, Blue, Red and White

Tie Down Ropes, Steel Stakes, Protective Cover,

38cm

Plain 500D PVC Coated Polyester Printed 600D PU Coated Polyester

Battery Electric Pump, Water Weights

15kg

3x3m

2650mm

2200mm

6.3kg

2.85kg

200mm

15kg

50mph (80km/h)



INFLATABLE TENTS 3m x 3m | 4m x 4m | 5m x 5m | 6m x 6m





6x6m

4170mm

3300mm

22.6kg

7.8kg

90x45x

400mm

45cm

5x5m

3450mm

2750mm

15.3kg

5.85kg

70x38x

330mm

38cm

15kg



## ADDITIONAL INFORMATION

The Alpha is a lightweight, high-pressure inflatable tent with an elegant and striking design. This inflatable shelter is available in a variety of sizes from our compact 3x3m to a massive 6x6m. Setup is quick and easy, and the roof is attached to the inflatable tent frame for an even more convenient setup.

An optional awning can also be added to one or all sides. The legs have additional valves so water can be added to provide ballast / counterweight when used outdoors for events or promotions.



## **TECHNICAL DIAGRAMS**

4m x 4m

ITEM Size

Height

Clearance

Frame Weight

Roof Weight

**Box Dimensions** 

Max Wind Speed

Frame Colours

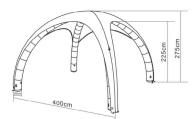
Plain / Printed Inflatable Includes

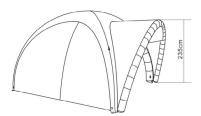
Water Weights

Fabric

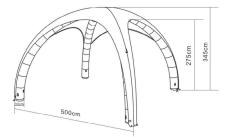
Framework Material

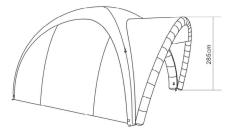
Frame Profile Diameter





5m x 5m





6m x 6m 330cm 600cm



